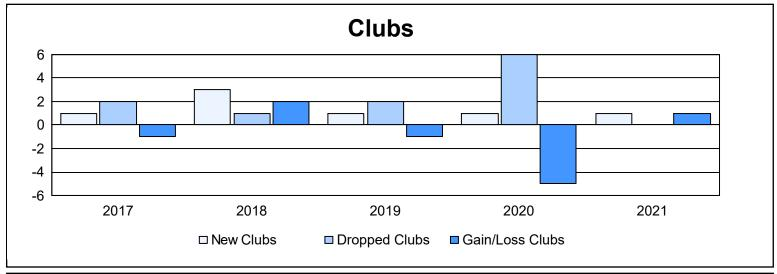
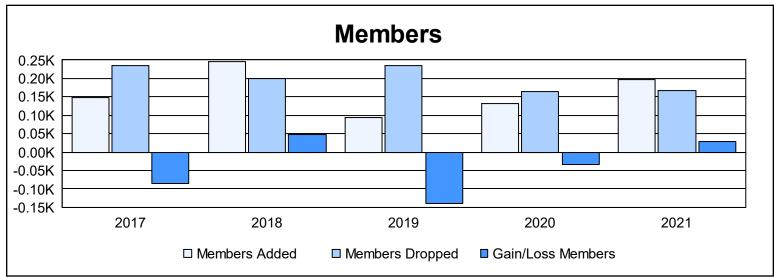
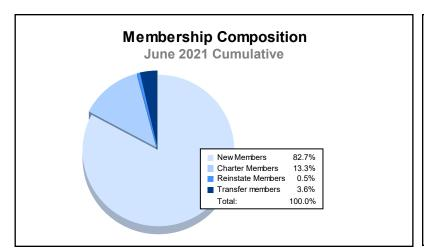
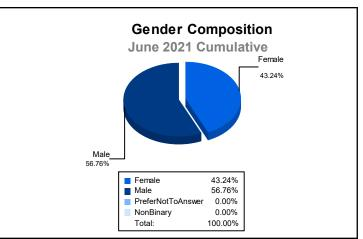
District LC 2 As of June 2021 Cumulative

Year	New Clubs	Dropped Clubs	Gain/ Loss Clubs	New Members	Charter Members	Reinstate Members	Transfer Members	Total Member Added	Total Members Dropped	Gain/ Loss Members
2016-2017	1	2	-1	114	23	5	7	149	235	-86
2017-2018	3	1	2	159	76	5	6	246	199	47
2018-2019	1	2	-1	57	21	3	14	95	234	-139
2019-2020	1	6	-5	95	25	9	3	132	165	-33
2020-2021	1	0	1	162	26	1	7	196	166	30
Average	1	2	-1	117	34	5	7	164	200	-36









MBR0065 Page 2 of 2 8/17/2021 9:40:19AM